# **SYSTEMATIC REVIEW**

**Open Access** 



# Burden of disease attributable to risk factors in European countries: a scoping literature review

Vanessa Gorasso<sup>1,2\*</sup>, Joana Nazaré Morgado<sup>3</sup>, Periklis Charalampous<sup>4</sup>, Sara M. Pires<sup>5</sup>, Juanita A. Haagsma<sup>4</sup>, João Vasco Santos<sup>6,7,8</sup>, Jane Idavain<sup>9</sup>, Che Henry Ngwa<sup>10,11</sup>, Isabel Noguer<sup>12</sup>, Alicia Padron-Monedero<sup>12</sup>, Rodrigo Sarmiento<sup>12,13</sup>, Vera Pinheiro<sup>7,14</sup>, Elena Von der Lippe<sup>15</sup>, Lea Sletting Jakobsen<sup>16</sup>, Brecht Devleesschauwer<sup>1,17</sup>, Dietrich Plass<sup>18</sup> and The COST Action CA18218 participants

# **Abstract**

**Objectives** Within the framework of the burden of disease (BoD) approach, disease and injury burden estimates attributable to risk factors are a useful guide for policy formulation and priority setting in disease prevention. Considering the important differences in methods, and their impact on burden estimates, we conducted a scoping literature review to: (1) map the BoD assessments including risk factors performed across Europe; and (2) identify the methodological choices in comparative risk assessment (CRA) and risk assessment methods.

**Methods** We searched multiple literature databases, including grey literature websites and targeted public health agencies websites.

**Results** A total of 113 studies were included in the synthesis and further divided into independent BoD assessments (54 studies) and studies linked to the Global Burden of Disease (59 papers). Our results showed that the methods used to perform CRA varied substantially across independent European BoD studies. While there were some methodological choices that were more common than others, we did not observe patterns in terms of country, year or risk factor. Each methodological choice can affect the comparability of estimates between and within countries and/or risk factors, since they might significantly influence the quantification of the attributable burden. From our analysis we observed that the use of CRA was less common for some types of risk factors and outcomes. These included environmental and occupational risk factors, which are more likely to use bottom-up approaches for health outcomes where disease envelopes may not be available.

**Conclusions** Our review also highlighted misreporting, the lack of uncertainty analysis and the under-investigation of causal relationships in BoD studies. Development and use of guidelines for performing and reporting BoD studies will help understand differences, avoid misinterpretations thus improving comparability among estimates.

**Registration** The study protocol has been registered on PROSPERO, CRD42020177477 (available at: https://www.crd. york.ac.uk/PROSPERO/).

**Keywords** Burden of disease, Comparative risk assessment, Risk factors

Correspondence:

\*Correspondence: Vanessa Gorasso vanessa.gorasso@sciensano.be Full list of author information is available at the end of the article



# **Background**

Since the publication of the first Global Burden of Disease (GBD) study, the burden of disease (BoD) approach has been widely applied to identify the comparative population health impact of risk factors and their disease outcomes across different populations. In particular, the BoD approach utilises Disability-Adjusted Life Years (DALY): a summary measure of population health merging into a single figure a mortality component, expressed in Years of Life Lost (YLL), and morbidity component, expressed in Years Lived with Disability (YLD) [1]. Disease and injury burden estimates attributable to risk factors are a useful guide for policy formulation and priority setting in prevention, since many risk factors are linked to individual behaviours or environmental factors that can be modified.

Two major approaches are used for the evaluation of risk factor assessment: top-down and bottom-up approach, which are mainly distinguished by the use of the Population Attributable Fraction (PAF) and could produce substantially different estimates for the same factor. Risk factor assessment as used in the GBD studies uses the Comparative Risk Assessment (CRA) framework to estimate the fraction of disease burden in a population that can be avoided if exposure to a given risk factor was removed or reduced to an ideal scenario, using PAF [2, 3]. The PAF is calculated using relative risks (RR) and quantitative information on the exposure to the risk factor in a specific population. CRA is referred to as a top-down approach, where the currently observed distribution of exposure is compared with an exposure where the risk to develop health complaints is at a minimum level, the so-called Theoretical Minimum Risk Exposure Level (TMREL). The latter can take many forms such as the lowest observed exposure or the full absence of the risk factor [2, 3]. However, attributable burden can be estimated using other approaches than CRA but remaining within the risk assessment paradigm. This is considered a bottom-up approach where the potential adverse health effects associated with exposure to a risk factor are estimated without estimating a PAF. An important difference with CRA is the absence of the comparison with a TMREL and the lack of a disease envelope, meaning the absence of an estimation of the total burden of a specific disease. In the CRA approach, the disease envelope (or total burden) would be multiplied with the PAF of a risk factor to estimate the burden attributable to that risk factor. The absence of a disease envelope might result in "unrealistic" estimations since the total disease envelope is not considered.

In general, the CRA framework offers a useful approach for synthesising evidence on risk factors as well as riskoutcome associations. The CRA methodology has been applied in several sub-national and national studies, but with adaptations to their contexts and the use of methodological choices and assumptions selected for different settings, risk factors and populations.

Previous mapping activities of BoD assessments performed across the European Region showed that methodological design choices and model parameters for assessing the BoD and/or injuries are not harmonized [4-7]. WHO/ILO collaborators conducted a systematic review of the work-related BoD and injuries. It highlighted the importance of risk of bias, quality of evidence and strength of evidence in BoD studies [8]. However, none of these systematic literature reviews mapped specific methodological design choices that have been used in BoD studies assessing the BoD attributable to risk factors. Therefore, we aimed to systematically review BoD assessing the burden attributable to risk factor across Europe and assess their methodological choices when using the CRA approach. The following key questions were addressed:

- i. How many BoD assessments including risk factors have been performed across Europe, and which risk factors were considered?
- ii. Which BoD methodological choices have been used in these studies?
- iii. Are there any patterns of these BoD methodological choices by country, year, or risk factor studied?

### Materials and methods

The scoping literature review was part of a series of literature reviews launched by the COST Action CA18218 European Burden of Disease Network (burden-eu) [9]. This literature review was conducted following the guideline produced by the Centre for Reviews and Dissemination (CRD) [10]. The study protocol has been registered on PROSPERO, CRD42020177477 (available at: https://www.crd.york.ac.uk/PROSPERO/).

# Data sources and search strategy

We systematically searched Medline, Embase, Cochrane Library, Google Scholar, and Web of Science, using search terms covering CRA and calculations of BoD attributable to risk factors. The search strategy was developed after consultation with an experienced librarian from the Erasmus MC, The Netherlands, in April 2020. The search strings are provided in Additional file 1. A grey literature search was also carried out including (1) grey literature websites (i.e., OpenGrey, OAIster, CABDirect, and World Health Organization) and (2) websites of public health agencies (see Additional file 2). Only formal reports were included in our review. Further, the reference lists

of identified systematic reviews were screened for eligible studies. Additionally, *burden-eu* members were asked to contribute to the final list of publications with any additional literature available in their own countries. We did not apply a restriction by language. Since the DALY concept was introduced in the 1993 World Development Report [11], we screened BoD studies published between January 1990 and April 2020.

### Inclusion and exclusion criteria

Inclusion and exclusion criteria are summarized in the PCOS-T below (Table 1). We included studies that assessed the BoD attributable to risk factors in terms of YLL, YLD, or DALY conducted within the GBD European Region (45 countries from Western, Central and Eastern Europe, see Supporting files). Global studies were also included provided that they also included data for the European countries of interest. We defined as risk factor every individual behavioural choice or environmental, metabolic, occupational factor that affects the risk associated to a disease outcome. This included some diseases regarded as risk factors, for example, type 2 diabetes is associated with an increased risk of some cancers. We excluded BoD studies that did not assess the impact of risk factors but only focused on diseases or injuries. We also excluded studies that included indicators/health metrics other than YLL, YLD and/or DALY (e.g. computation of potential years of life lost, estimation of disability weights), as well as books, theses, conference proceedings, editorials, and letters-to-editor.

# Screening and data extraction

The records were screened using Rayyan [13] and imported into an Excel spreadsheet. Two researchers (VG and JM) independently screened the publications. The decision to include a paper was based on title, abstract, and full-text screening. All queries were discussed by the reviewers and any outstanding queries resolved by DP. Data extraction was performed independently by VG and JM using an Excel spreadsheet.

The extraction items were previously discussed by a larger group of collaborators (DP, BD, VG, JM, PC, JH, SMP, EVdL) and were piloted in previous systematic literature reviews [5, 7]. Definitions of these items can be found in the Additional file 3.

### Data synthesis

For the data synthesis, studies were classified according to: (i) type of risk factor analysed, based on the different levels defined by GBD (see Table 2) and (ii) type of study (independent versus GBD-linked study). The term 'independent BoD study' refers to single-country or multi-country studies for which researchers performed their own calculations and analyses of YLL, YLD and/ or DALY attributable to risk factors. The term 'GBDlinked study' refers to single-country or multi-country studies in which the BoD attributable to risk factors was derived from the existing GBD study estimates [14, 15] (i.e. Institute for Health Metrics and Evaluation or WHO Global Health Estimates). Our review focused on the summary of the methodological choices of independent BoD risk factor studies. GBD-linked studies were excluded from the summary because they share the same methodological design choices and thus, their inclusion would bias the results. In order to present an accurate mapping of the studies estimating risk factor attributable burden in Europe, we included GBD-linked studies in the initial descriptive analysis and on the reference lists that can be found in the Additional file 5.

Within the independent BoD studies, results were summarized and discussed by methodological approach (i.e. bottom-up versus top-down approach) even though the focus of the paper is on CRA. We analysed the elements used to compute the attributable burden, including causality and uncertainty implications. Proving causality refers to the identification of the risk-outcome pairs, going beyond finding a significant association between the risk factor and the risk of developing a certain health outcome.

 Table 1
 PCOS-T table summarizing inclusion and exclusion criteria

	Inclusion	Exclusion
Population	GBD European region countries (45 countries from Western, Central and Eastern Europe)	Non- GBD European region countries
Outcomes	Burden of disease methodology and calculations information related to comparative risk assessments and attributable burden	Non burden of disease outcomes; definition of "years of life lost" different from the one indicated in Murray (1994) [12]
Study design	National and local burden of disease studies, global burden of disease studies	Non-burden of disease studies, non-observational studies (e.g. clinical trials or interventional studies); publications not including methodological information (e.g. conference abstracts)
Time frame	1990 to present	Before 1990 (DALYs got introduced in the 1990s, before there were already several studies on "years of life lost")

**Table 2** Risk factor hierarchical categorization as defined by GBD study 2019 [14]

study 2019 [14]		
Level	Risk factor	
Level 1	Environmental/occupational risks	
Level 2	Unsafe water, sanitation, and handwashing	
Level 3	Unsafe water source	
Level 3	Unsafe sanitation	
Level 3	No access; handwashing facility	
Level 2	Air pollution	
Level 3	Particulate matter pollution	
Level 4	Ambient particulate matter pollution	
Level 4	Household air pollution from solid fuels	
Level 3	Ambient ozone pollution	
Level 2	Non-optimal temperature	
Level 3	High temperature	
Level 3	Low temperature	
Level 2	Other environmental risks	
Level 3	Residential radon	
Level 3	Lead exposure	
Level 2	Occupational risks	
Level 3	•	
	Occupational carcinogens	
Level 4	Occupational exposure; asbestos	
Level 4	Occupational exposure; arsenic	
Level 4	Occupational exposure; benzene	
Level 4	Occupational exposure; beryllium	
Level 4	Occupational exposure; cadmium	
Level 4	Occupational exposure; chromium	
Level 4	Occupational exposure; diesel engine exhaust	
Level 4	Occupational exposure; formaldehyde	
Level 4	Occupational exposure; nickel	
Level 4	Occupational exposure; polycyclic aromatic hydrocarbons	
Level 4	Occupational exposure; silica	
Level 4	Occupational exposure; sulfuric acid	
Level 4	Occupational exposure; trichloroethylene	
Level 3	Occupational asthmagens	
Level 3	Occupational particulate matter, gases, and fumes	
Level 3	Occupational noise	
Level 3	Occupational injuries	
Level 3	Occupational ergonomic factors	
Level 1	Behavioral risks	
Level 2	Child and maternal malnutrition	
Level 3	Suboptimal breastfeeding	
Level 4	Non-exclusive breastfeeding	
Level 4	Discontinued breastfeeding	
Level 3	Child growth failure	
Level 4	Child underweight	
Level 4	Child wasting	
Level 4	Child stunting	
	_	
Level 4 Level 4 Level 4	Low birth weight and short gestation  Low birth weight  Short gestation	

Table 2 (continued)

Level	Risk factor
Level 3	Iron deficiency
Level 3	Vitamin A deficiency
Level 3	Zinc deficiency
Level 2	Tobacco
Level 3	Smoking
Level 3	Chewing tobacco
Level 3	Secondhand smoke
Level 2	Alcohol use
Level 2	Drug use
Level 2	Dietary risks
Level 3	Diet low in fruits
Level 3	Diet low in vegetables
Level 3	Diet low in legumes
Level 3	Diet low in whole grains
Level 3	Diet low in nuts and seeds
Level 3	Diet low in milk
Level 3	Diet high in red meat
Level 3	Diet high in processed meat
Level 3	Diet high in sugar-sweetened beverages
Level 3	Diet low in fiber
Level 3	Diet low in calcium
Level 3	Diet low in seafood omega-3 fatty acids
Level 3	Diet low in polyunsaturated fatty acids
Level 3	Diet high in trans fatty acids
Level 3	Diet high in sodium
Level 2	Intimate partner violence
Level 2	Childhood sexual abuse and bullying
Level 3	Childhood sexual abuse
Level 3	Bullying victimization
Level 2	Unsafe sex
Level 2	Low physical activity
Level 1	Metabolic risks
Level 2	High fasting plasma glucose
Level 2	High LDL cholesterol
Level 2	High systolic blood pressure
Level 2	High body-mass index
Level 2	Low bone mineral density
Level 2	Impaired kidney function

# Results

# Study selection

The database and grey literature searches resulted in 8,167 records after elimination of duplicates. After screening of titles and abstracts, 559 studies including 5 systematic reviews were brought forward to full text screening and assessed for eligibility. The total number of articles that met inclusion criteria was 74. From these, 68 were selected from the review and 6 from the reference

list of the systematic reviews retrieved. In addition to the database and grey literature screening, 39 additional studies were eligible for inclusion following the consultation with the burden-eu members (Fig. 1). The latter studies included, but were not limited to, non-English studies and national BoD reports.

Within the 113 selected full-texts, 107 used CRA for the estimation of the attributable burden and 6 used other types of modelling. Therefore, the following subsections will focus on the CRA studies, but we dedicated one paragraph to the synthesis of the methods of the other types of modelling.

# Comparative risk assessment Descriptive analysis

Out of the 107 included studies, 48 papers were independent BoD studies, whereas 59 were GBD-linked studies. Data from multiple countries was included in 58 studies; they were mainly studies at the global level (44 studies) or focusing on the European region (12 studies).

In total, 49 studies analysed data from one country only, with the United Kingdom being the most represented country (7 studies), followed by Greece, Portugal, and Sweden (4 studies each). Figure 2 shows number of papers by publication year and the type of study. GBD-linked studies were more concentrated in literature published after 2011, whereas independent BoD studies are more evenly distributed over the years with an increase in the latest years.

Considering level 1 risk factors, most studies investigated behavioural risk factors (97 studies), followed by environmental risk factors (54 studies), metabolic risk factors (46 studies) and occupational risk factors (34 studies). Six studies included risk factors that do not fall under these categorizations. These were type 2 diabetes and major depressive disorders (regarded as a disease by GBD), low socioeconomic position, use of oral contraceptives and use of hormone replacement therapy. The most investigated level 2 risk factors were air pollution, alcohol use and tobacco use (16 studies each).

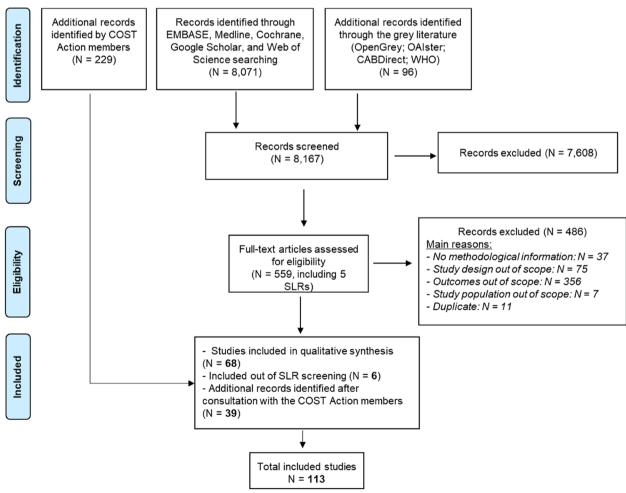


Fig. 1 PRISMA flow chart

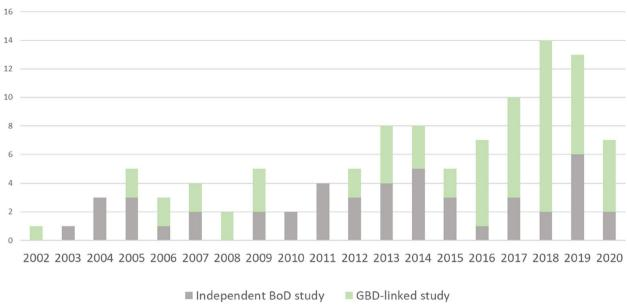
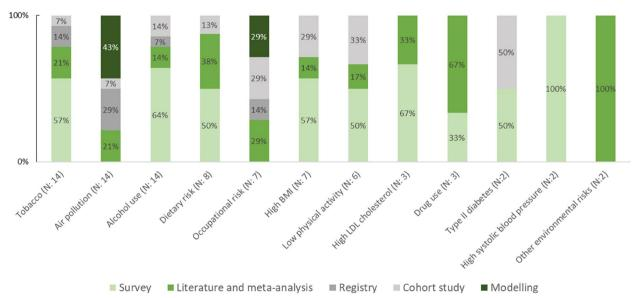


Fig. 2 Number of studies by publication year and by type of study

# **Exposure** assessment

Figure 3 shows the type of data used for the exposure assessment by level 2 risk factors. All the independent BoD studies clearly defined the risk factor analysed and the associated exposure of the respective population. Only four studies omitted how participants were exposed to the risk factor. The most common data source type for the exposure assessment was survey data (38% of the independent studies), followed by data

from the literature (35%) and from registries (23%). Nine independent studies (19%) used modelling techniques to assess the exposure levels. Almost all of these ten studies investigated the BoD attributable to environmental and occupational risk factors, such as air pollution and environmental noise. Tobacco, alcohol use, and occupational risk showed the highest variation in types of data sources.



**Fig. 3** Percentage of types of data sources used for exposure assessment in independent BoD studies by risk factor (level 2)—Only risk factors that were investigated more than once are included in the figure; BMI: Body Mass Index

### Population attributable fraction and its components

Among the independent BoD studies, the top-down approach including the use of the PAF was the most common methodology to estimate the BoD attributable to risk factors. 87% (46 papers) of all independent studies used PAF, but out of these around 9% (4 studies) did not use the term "PAF". Examples of different wordings used were: impact fraction [16] and effect factor [17]. Results of the data extraction for these independent studies are reported in Additional file 4.

All the independent studies that computed PAF used RR to express the exposure–response relationship for the risk-outcome-pair, with some exceptions being hazard ratios (HR), in four studies, and odds ratios (OR), in five studies. The main source for RR/OR/HR were single studies (43%), literature reviews or meta-analyses (27%). 14% of the studies that used RR/OR/HR derived these within the context of the study. For example, Papadimitriou et al. [18] and Tsilidis et al. [19] derived HR for smoking using Cox models within a cohort study. Lelieveld et al. [20] developed HR functions for the exposure to air pollution using the Global Exposure Mortality Model. It is worth mentioning the case of Knol et al. [21], investigating the BoD attributable to ultraviolet (UV) radiation: the authors reported that induction and development of skin cancer due to UV exposure is a complicated and long-term process, leading to a complicated exposureresponse relationship. Therefore, the authors decided to estimate the burden attributable to UV exposure based on the observed total number of cases with skin cancer in a certain population.

Another crucial element of the CRA approach is the choice of the counterfactual scenario, the TMREL. Nine studies (17% of the independent BoD studies) did not report any information about the counterfactual value. The majority (81%) used a fixed value to express the counterfactual value, whereas two studies used a distribution. In the case of a fixed numeric counterfactual value, 71% of studies defined it as the exposure level corresponding to a RR of 1 for the outcome of interest. Air pollution and dietary risks were the cases where the risk factor level was more commonly set to different scenarios, but with substantial differences among studies. For example, the TMREL of  $PM_{10}$  concentration could vary from a reduction of 3,5  $\mu g/m^3$  to setting the level to 20  $\mu g/m^3$ .

# Causality and uncertainty

Thirteen independent BoD studies investigated or acknowledged causality in their CRA. The majority of these (54%) discussed the causality relation, for example describing the complexity of the causal chain [22] or acknowledging the assumptions of causality in the

study [23, 24]. In the remaining studies, causality was investigated in the data sources used to compute the attributable burden. In Rehm et al. [25], authors used the epidemiological criteria of causality presented in Rothman & Greenland 1998 [26], where the association between risk factor and disease was included only if a biological pathway was identified [25]. In Tod et al. [27], Directed Acyclic Graphs (DAG) were used to illustrate causal relationships between exposure to different risk factors and stroke, identifying the total effect for an exposure using mediation analysis.

Half of the independent BoD studies (50%) performed uncertainty analysis. All these studies reported parametric uncertainty: 21% used bootstrap and 17% Monte Carlo simulations. The rest of the studies did not provide details about their uncertainty analysis. Eight studies conducted a scenario analysis. Among the elements changed, the definition and the source of the exposure levels, using different disability weights and applying ageweighting and time discounting are included.

When looking at which uncertainty elements were included in the analysis, we see that analysis on the uncertainty associated with the exposure levels was the least reported (63% of the studies that performed uncertainty analysis) compared to uncertainty on the RR and on the morbidity or mortality outcomes (96%).

# Studies using other approaches than CRA

The studies that did not apply CRA (6 studies) used other common methods of analysis, such as logistic regression and stratification analysis, Markov models or a risk assessment approach, where the estimated burden is derived from the integration of a dose-response relationship with exposure to the risk factor. The latter approach was used for dietary risk factors in De Oliveira Mota et al. [28], where they estimated the excess risk of having colorectal cancer when consuming red meat among the French population assuming that people either ate or did not eat red meat in France. Similarly, in Jakobsen et al. [29] computed the burden attributable to acrylamide exposure using a bottom-up approach. In such a study, the slope factor expressed the increase in the risk of cancer per daily unit of exposure to the carcinogen derived by the dose-response function, to estimate the number of annual cancer cases caused by exposure to acrylamide. The burden was estimated without scaling into an existing disease envelope. The impact of air pollution was also investigated with a bottom-up approach in Orru et al. [30] using RR for respiratory and cardiovascular hospitalizations and the estimated excess exposure to PM<sub>10</sub>. Dzhambov et al. 2015 estimated the probability of highly annoyed people by road traffic noise using logistic response functions [31].

Stratification analysis was conducted in May et al. [32] combining the estimation of the probability of higher DALY looking at individual lifestyle factors using logistic regression, and Meijerink et al. [33] used Markov models to estimated DALY attributable to drug intake.

### Discussion

The aim of our scoping literature review was to compile studies that assessed the BoD attributable to risk factors performed in Europe since 1990, with a main focus on CRA. We extracted data on the data input sources and methodological choices needed to compute YLL, YLD or DALY attributable to one or more risk factors. A total of 113 papers were identified. Within them, 107 used the CRA approach and were categorized as either independent BoD or GBD-linked studies. Our results showed that the methods used to perform CRA varied substantially across independent European BoD studies. While there were some methodological choices that are more common than others, we did not observe patterns in terms of country, year or risk factor. All the different methodological choices could affect the comparability of estimates between and within countries and/or risk factors, since they might significantly influence the quantification of the attributable burden.

In general, our review showed a propensity in Europe to explore behavioural risk factors more than others. Tobacco use, air pollution and alcohol use are the most analysed risk factors. This might be due to the fact that causal relationships for these risk factors are more studied, together with availability of better exposure data (e.g. tobacco and cancer). These risk factors are obviously important, but there are other risk factors that while equally important, have not been widely studied in a European population. Particular attention could be drawn to the relationship between dietary risks/low physical activity and cardiovascular disease, highly prevalent in European countries. Independent studies analysed risk factors not included in GBD, like low socioeconomic status and depressive disorders. The definition of risk factor might also be a point of discussion when some diseases can also be regarded as risk factors. In this study, we defined a risk factor as every individual behavioural choice or environmental factor that affects the risk associated to a disease outcome. We used the categorization adopted in the GBD studies but also included risk factors that were not regarded as such in the GBD framework. An example is type 2 diabetes which could increase the risk of cancer. This can be problematic since it is difficult to establish if the risk factor triggered a chronic diseases or if it was triggered by a chronic disease. For example, depressive disorders can develop in the setting of chronic disease such as dementia but can also result in the development of chronic disease [34]. That is why the investigation of causality is a keystone for the estimation of the attributable burden.

From 2000 onwards, the most common methodology was the use of PAF with RR and a counterfactual value set to the category with the lowest risk, as performed in the GBD study [14]. Deviations from the GBD framework included even differences in basic concepts, like the definition of risk factor or the terminology used to refer to PAF. Even though the diversity in terminology does not affect the final results, it hampers comparison of results across studies and adds to confusion in the interpretation of the methods and results.

Among independent BoD studies, many differences were observed for the exposure-response function, in its definition and source. The latter particularly varies across studies, with less than half of the studies using meta-analysis and literature reviews. Different sources and definitions can lead to different estimations of the attributable burden within the same risk factor. Another important choice in the CRA framework is the selection of the TMREL. The great majority of the studies decided to set it to the category at the lowest risk, which is implicit in the CRA methodology. However, this was rarely specified in the papers, affecting the comparability across countries, diseases and/or risk factors. Exploring different optimal scenarios was not uncommon in our review and was used to assess the impact of different interventions, most commonly in air pollution, alcohol and smoking. This is often referred to as health impact assessment (HIA), where the CRA methodology and HIA go hand in hand but for which the difference in purposes is often neglected.

The remaining six studies used an approach other than CRA, which was more common for some types of risk factors and outcomes. These included environmental and occupational risk factors, which more commonly employ bottom-up approaches and health outcomes where disease envelopes may not be available. This could be explained by the fact that traditionally this category of risk factors may have been included in a toxicological risk assessment of chemicals-approach, where for example exposure—response functions were derived with another purpose than a quantitative estimate of number of incident cases.

Our review highlighted some gaps in the uncertainty analyses and the investigation of causal relationships of BoD studies. Half of the independent BoD studies did not perform uncertainty analysis, and half of those that took into account parameter uncertainty did not report important methodological information like the method used for the analysis. Uncertainty on exposure—response functions was more frequently propagated than other

inputs, such as exposure assessments. Less than half of the studies investigated or discussed causality in their CRA. Although the gold standard for concluding on causality is often considered to be a randomized controlled trial, in practice researchers often must rely on the strength of evidence that is brought by a variety of studies. It is therefore important to discuss causality in a risk factor assessment exercise [35]. On the other hand, causality might be very difficult to prove for certain hazards and restricting inclusion of health effects to only those where causality is proven might underestimate the true burden. For many diseases causality is multifactorial leading to a difficulty to clearly disentangle the burden of each risk factor on a determinate disease, as well as how different risk factors may further interact with each other. In addition, randomized controlled trials are often not feasible due to numerous reasons, e.g. resources availability, ethical controversies. Scenario analysis was undertaken in very few independent studies but represents an essential tool for exploring the impact of different methodological choices and inclusion or exclusion of health outcomes of varying degree of causality.

The detected lack of consistency in terminology and methods makes comparisons and interpretation of results more challenging. Well-established guidelines that can be used in future studies estimating risk factor attributable burden could be achieved by publication of handbooks, manuals, protocols, etc. While heterogeneity is inevitable, it is important to make assumptions and methodological choices explicit, and to discuss possible limitations or develop alternative scenarios to quantify the associated uncertainties.

### Strengths and limitations

Our scoping literature review brings together existing risk factor BoD studies undertaken in Europe. We comprehensively reviewed the methodological choices and assumptions used to calculate the BoD attributable to risk factors in terms of YLL, YLD, and DALY within CRA studies. This literature review used a variety of literature databases and search engines, as well as the consultation with European experts that work in the field of BoD in their respective countries. Nevertheless, our search may be limited by the nature of the grey literature searched and the national public health websites targeted, where some BoD studies may have been missed. In contrast to what is commonly done in systematic literature reviews, we did not perform a quality assessment of the included studies. Considering that no estimates were extracted but only methodological information, we did not consider a bias assessment relevant for the objectives of this literature review. In addition, to the best of our knowledge, there is not a tool that was specifically develop for evaluating the quality of BoD studies and CRA studies. For this reason, the results of this review will be used to feed future developments of these kind of bias assessment tools. Within our study we focused on the methodological choices of CRA studies. Considering the importance of other methods, we decided to also include the non-CRA studies identified by our search string. Nevertheless, since the search strategy focused on CRA, some risk assessment studies might have been disregarded. This limitation might be mitigate by the access to a wide international network that helped us finding and translating independent and/or GBD-linked BoD studies.

### **Research implications**

This review is part of a series of reviews [5, 9] that aims to compile BoD studies in Europe and to summarize methodological choices in the estimation of DALY. Each review focuses on the assessment of methodological design choices that were used in studies assessing the burden of non-communicable, injuries, infectious diseases, and risk factors. One of the main aims of the *burden-eu* network is to provide a standardized statement for reporting DALY calculations in BoD studies. The development and use of key standardized guidelines for reporting BoD methodological choices may help to have more accessible BoD estimates. Our literature review serves as a critical input for such developments since we underlined the necessity for transparency and uniformity in risk factor BoD studies.

### **Conclusions**

In this scoping literature review we examined independent studies that assessed the burden attributable to risk factors in the GBD European Region countries. When looking at the methodological choices applied in these studies, we observed considerable variation across countries and risk factors.

We identified a series of methodological design choices that hamper the comparability of results. Above all, the profound differences in the two most used methods, CRA and risk assessment. We also noticed a lack of transparency when reporting methods and a limited consideration of uncertainty and causality.

There is a strong need for the development and use of guidelines for performing and reporting BoD studies to help understand differences and avoid misinterpretations.

# **Supplementary Information**

The online version contains supplementary material available at https://doi.org/10.1186/s13690-023-01119-x.

Additional file 1. Search Strategy.

**Additional file 2.** Grey literature search and websites of targeted national public health agencies.

Additional file 3. Definitions of the data extraction items.

**Additional file 4.** Studycharacteristics, exposure assessment data sources and methodological choices of the 46 independent studies using a top-down approach.

Additional file 5. Reference list of the included disease burden studies.

**Additional file 6.** Reference list of the excluded studies, including reason for exclusion.

# Acknowledgements

The authors wish to thank Maarten Engel from the Erasmus MC Library for developing and updating the search strategies. The authors would like to acknowledge the networking support from COST Action CA18218 (European Burden of Disease Network; www.burden-eu.net), supported by COST (European Cooperation in Science and Technology; www.cost.eu). The COST Action CA18218 participants and affiliations: Gunn Marit Aasvang 19, Balázs Ádám 20, Ala'a Alkerwi 21, Jalal Arabloo 22, Ana Lúcia Baltazar <sup>23</sup>, Hilal Bektas Uysal <sup>24</sup>, Boris Bikbov <sup>25</sup>, Anette Kocbach Bolling Maria Borrell-Pages <sup>27</sup>, Giulia Carreras <sup>28</sup>, Giulio Castelpietra <sup>29</sup>, José Chen-Xu
 Šeila Cilović Lagarija <sup>31</sup>, Barbara Corso <sup>32</sup>, Sarah Cuschieri <sup>33</sup>, Robby De Pauw <sup>1</sup>, Sonia Dhaouadi <sup>35</sup>, Klara Dokova <sup>36</sup>, Keren Dopelt <sup>37</sup>, Mary Economou 38, Theophilus I. Emeto 39, Peter Fantke 5, Florian Fischer 41, Alberto Freitas <sup>42</sup>, Lucia Galluzzo <sup>43</sup>, Juan Manuel García-González <sup>44</sup>, Federica Gazzelloni <sup>45</sup>, Mika Gissler <sup>46</sup>, Artemis Gkitakou <sup>4</sup>, Sezgin Gubes <sup>48</sup>, Irina Guseva Canu <sup>49</sup>, Cesar A. Hincapié <sup>50</sup>, Paul Hynds <sup>51</sup>, Irena Ilic <sup>52</sup>, Milena Ilic <sup>53</sup>, Gaetano Isola <sup>54</sup>, Zubair Kabir <sup>55</sup>, Pavel Kolkhir <sup>56</sup>, Naime Meriç Konar <sup>57</sup>, Mirjam Kretzschmar <sup>58</sup>, Mukhtar Kulimbet <sup>59</sup>, Carlo La Vecchia <sup>60</sup>, Carina Ladeira <sup>61</sup>, Brian Lassen <sup>5</sup>, Paolo Lauriola <sup>63</sup>, Heli Lehtomäki <sup>46</sup>, Miriam Levi <sup>65</sup>, Marjeta Majer <sup>52</sup>, Scott A. McDonald <sup>58</sup>, Enkeleint A. Mechili <sup>68</sup>, Janis Misins <sup>69</sup>, Lorenzo Monasta <sup>70</sup>, Javier Muñoz Laguna <sup>50</sup>, Sónia Namorado <sup>72</sup>, Evangelia Nena <sup>73</sup>, Edmond S.W. Ng <sup>74</sup>, Paul Nguewa <sup>75</sup>, Vikram Niranjan <sup>76</sup>, Iskra Alexandra Nola <sup>77</sup>, Marija Obradović <sup>78</sup>, Rónán O'Caoimh <sup>55</sup>, Nazife Öztürk <sup>80</sup>, M. Ramiro Pastorinho <sup>81</sup>, Panagiotis Petrou <sup>82</sup>, Mariana Peyroteo <sup>83</sup>, Miguel Reina Ortiz <sup>84</sup>, Silvia Riva <sup>85</sup>, João Rocha-Gomes <sup>42</sup>, Cornelia Melinda Adi Santoso <sup>87</sup>, Tugce Schmitt <sup>88</sup>, Rajesh Shigdel <sup>89</sup>, Rannveig Sigurvinsdottir <sup>90</sup>, Joan B. Soriano <sup>12</sup>, Ana Catarina Sousa <sup>81</sup>, Maximilian Sprügel $^{93}$ , Paschalis Steiropoulos $^{73}$ , Fimka Tozija $^{95}$ , Brigid Unim $^{43}$ , Bram Vandeninden <sup>1</sup>, Orsolya Varga <sup>87</sup>, Milena Vasic <sup>99</sup>, Susana Viegas <sup>83</sup>, Rafael Vieira <sup>42</sup>, Francesco S. Violante <sup>102</sup>, Grant M.A. Wyper <sup>103</sup>, Vahit Yigit <sup>104</sup>, Jelka Zaletel <sup>105</sup>, <sup>19</sup>Norwegian Institute of Public Health, Norway, <sup>20</sup>United Arab Emirates University, United Arab Emirates, University of Debrecen, Hungary, <sup>21</sup>Ministère de la Santé; Direction de la santé, Luxembourg, <sup>22</sup>Iran University of Medical Sciences, Iran, <sup>23</sup>Polythecnical Institute of Coimbra, Coimbra Health School, Portugal, <sup>24</sup>Aydin Adnan Menderes University, Turkey, <sup>25</sup>Istituto di Ricerche Farmacologiche IRCCS Mario Negri, Italy, <sup>27</sup>Sant Pau Institute for Biomedical Research, Spain, <sup>28</sup>Oncologic network, prevention and research institute (ISPRO), Italy, <sup>29</sup>Central Health Directorate, Inpatient and Outpatient Care Service, Italy, <sup>30</sup>Universidade NOVA de Lisboa, Portugal, <sup>31</sup>Institute of Public Health for FBiH, Bosnia and Herzegovina, <sup>32</sup>National Research Council, Italy, <sup>33</sup>University of Malta, Malta, <sup>35</sup>Faculty of Medicine of Tunis, Tunisia, <sup>36</sup>Medical University "Prof. Dr Paraskev Stoyanov", Bulgaria, <sup>37</sup>Ashkelon Academic College, Israel; Ben Gurion University of the Negev, Israel, <sup>38</sup>Cyprus University of Technology, Cyprus, <sup>39</sup> James Cook University, Australia, <sup>41</sup> Charité—Universitäts-medizin, Germany, <sup>42</sup> University of Porto, Portugal, <sup>43</sup> National Institute of Health ISS, Italy, <sup>44</sup>Universidad Pablo de Olavide, Spain, <sup>45</sup>Institute and Faculty of Actuaries, United Kingdom, <sup>46</sup>Finnish Institute for Health and Welfare, Finland, <sup>48</sup>Ondokuz Mayis University, Turkey, <sup>49</sup>Instute for Work and Health, Switzerland, <sup>50</sup>University of Zurich and Balgrist University Hospital, Switzerland, <sup>51</sup>Technological University Dublin, Ireland, <sup>52</sup>University of Belgrade, Serbia, <sup>53</sup>University of Kragujevac, Kragujevac, Serbia, <sup>54</sup>University of Catania, Italy, <sup>55</sup>University College Cork, Ireland, <sup>56</sup>Berlin Institute of Health, Germany, <sup>57</sup>Kirsehir Ahi Evran University, Turkey, <sup>58</sup>Center for Infectious Disease Control, National Institute of Public Health and the Environment (RIVM), The Netherlands,  $^{59}\text{Al}$  Farabi Kazakh National University, Kazakhstan, 60 Università degli Studi di Milano, Italy, <sup>61</sup>Instituto Politécnico de Lisboa, Portugal, <sup>63</sup>ISDE, Italy, <sup>65</sup>Central Tuscany Local Healthcare Authority, Italy, <sup>77</sup>University of Zagreb, Croatia, <sup>68</sup>University of

Crete, Greece, <sup>69</sup>Centre for Disease Prevention and Control, Latvia, <sup>70</sup>Institute for Maternal and Child Health IRCCS Burlo Garofolo, Italy, <sup>72</sup>National Institute of Health Dr. Ricardo Jorge, Portugal, <sup>73</sup>Democritus University of Thrace, Greece, <sup>74</sup>The London School of Hygiene & Tropical Medicine, England, <sup>75</sup>University of Navarra, IdiSNA, Spain, <sup>76</sup>University College Dublin, Ireland, <sup>78</sup>University of Banja Luka, Bosnia and Herzegovina, <sup>80</sup>Antalya Training and Research Hospital, Turkey, <sup>81</sup>University of Évora, Portugal, <sup>82</sup>University of Nicosia, Cyprus, <sup>83</sup>NOVA Medical School, Portugal, <sup>84</sup>University of South Florida, USA, <sup>85</sup>St Mary's University, London, <sup>87</sup>University of Debrecen, Hungary, <sup>88</sup>Maastricht University, The Netherlands, <sup>89</sup>University of Bergen, Norway, <sup>90</sup>Reykjavik University, Iceland, <sup>93</sup>Friedrich-Alexander-Universität, Germany, <sup>95</sup>Saints Cyril and Methodius University of Skopje, North Macedonia, <sup>99</sup>Institute of Public Health of Serbia "Dr Milan Jovanovic Batut", Serbia, <sup>102</sup>University of Bologna, Italy, <sup>103</sup>Public Health Scotland, <sup>504</sup>Suleyman Demirel University, Turkey, <sup>105</sup>National Public Health Institute Slovenia and University Medical Centre Ljubljana, Slovenia

### Authors' contributions

VG, JNM, PC, SMP, JAH, EVL, LSJ, BD and DP contributed to the conception and design of the work, the analysis and interpretation of data for the work. VG and JNM screened all the articles and performed the data extractions for English studies. JVS, JI, CHN, IN, AP, RS and VP performed the data extractions for the non-English studies. VG wrote the initial draft of the paper. All the authors including the COST Action CA18218 participants made critical revisions and provided intellectual content to the manuscript, approved the final version to be published, and agreed to be accountable for all aspects of this work.

### **Funding**

No funding was received for this study.

### Availability of data and materials

All data generated or analysed during this study are included in this published article and its supplementary information files.

# **Declarations**

# Ethics approval and consent to participate

Not applicable.

### **Competing interests**

Brecht Devleesschauwer is in the process of becoming co-editor in chief for Archives of Public Health.

### **Author details**

<sup>1</sup>Department of Epidemiology and Public Health, Sciensano, Brussels, Belgium. <sup>2</sup>Department of Public Health and Primary Care, Ghent University, Ghent, Belgium. <sup>3</sup>Environmental Health and Nutrition Laboratory, University of Lisbon, Lisbon, Portugal. <sup>4</sup>Department of Public Health, Erasmus MC, Rotterdam, The Netherlands. 5 National Food Institute, Technical University of Denmark, Lyngby, Denmark. <sup>6</sup>MEDCIDS - Department of Community Medicine, Information and Health Decision Sciences, University of Porto, Porto, Portugal. <sup>7</sup>CINTESIS, Centre for Health Technology and Services Research, Porto, Portugal. 8Public Health Unit, ACES Grande Porto V - Porto Ocidental, Porto, Portugal. 9Department of Health Statistics, National Institute for Health Development, Tallinn, Estonia. 10 School of Public Health and Community Medicine, Sahlgrenska Academy, Gothenburg, Sweden. 11 Department of Epidemiology and Population Health, American University of Beirut, Beirut, Lebanon. <sup>12</sup>Carlos III Institute of Health, National School of Public Health, Madrid, Spain. 13 Medicine School, University of Applied and Environmental Sciences, Bogota, Colombia.  $^{\rm 14}\text{Public}$ Health Unit, Matosinhos Local Health Unit, Matosinhos, Portugal. 15 Department of Epidemiology and Health Monitoring, Robert Koch Institute, Berlin, Germany. <sup>16</sup>Division for Diet, Disease Prevention and Toxicology, Technical University of Denmark, Lyngby, Denmark. <sup>17</sup>Department of Translational Physiology, Infectiology and Public Health, Ghent University, Merelbeke, Belgium. <sup>18</sup>Department for Exposure Assessment and Environmental Health Indicators, German Environment Agency, Berlin, Germany.

Received: 3 February 2023 Accepted: 24 May 2023 Published online: 25 June 2023

### References

- Murray CJ, Acharya AK. Understanding DALYs (disability-adjusted life years). J Health Econ. 1997;16(6):703–30.
- Ezzati M, Lopez AD, Rodgers A, Vander Hoorn S, Murray CJL, Comparative Risk Assessment Collaborating Group. Selected major risk factors and global and regional burden of disease. Lancet Lond Engl. 2002;3609343):1347–60.
- Murray CJ, Lopez AD. On the comparable quantification of health risks: lessons from the Global Burden of Disease Study. Epidemiol Camb Mass. 1999;10(5):594–605.
- O'Donovan MR, Gapp C, Stein C. Burden of disease studies in the WHO European Region-a mapping exercise. Eur J Public Health. 2018;28(4):773–8.
- Charalampous P, Gorasso V, Plass D, Pires SM, von der Lippe E, Mereke A, et al. Burden of non-communicable disease studies in Europe: a systematic review of data sources and methodological choices. Eur J Public Health. 2022;32(2):289–96.
- Polinder S, Haagsma JA, Stein C, Havelaar AH. Systematic review of general burden of disease studies using disability-adjusted life years. Popul Health Metr. 2012;10(1):21.
- Charalampous P, Pallari E, Gorasso V, von der Lippe E, Devleesschauwer B, Pires SM, et al. Methodological considerations in injury burden of disease studies across Europe: a systematic literature review. BMC Public Health. 2022;22(1):1564.
- Pega F, Momen NC, Ujita Y, Driscoll T, Whaley P. Systematic reviews and meta-analyses for the WHO/ILO Joint Estimates of the Work-related Burden of Disease and Injury. Environ Int. 2021;155: 106605.
- Devleesschauwer B. European burden of disease network: strengthening the collaboration. Eur J Public Health. 2020;30(1):2–3.
- 10. Tacconelli E. Systematic reviews: CRD's guidance for undertaking reviews in health care. Lancet Infect Dis. 2010;10(4):226.
- World Bank. World Development Report 1993: Investing in Health, Volume1. The World Bank; 1993 [cited 2022 May 30]. Available from: http://elibrary.worldbank.org/doi/book/10.1596/0-1952-0890-0.
- Murray CJ. Quantifying the burden of disease: the technical basis for disability-adjusted life years. Bull World Health Organ. 1994;72(3):429–45.
- Ouzzani M, Hammady H, Fedorowicz Z, Elmagarmid A. Rayyan—a web and mobile app for systematic reviews. Syst Rev. 2016;5(1):210.
- GBD 2019 Diseases and Injuries Collaborators. Global burden of 369 diseases and injuries in 204 countries and territories, 1990–2019: a systematic analysis for the Global Burden of Disease Study 2019. Lancet Lond Engl. 2020;396(10258):1204–22.
- Department of Data and Analytics, Division of Data, Analytics and Delivery for Impact, WHO, Geneva. WHO methods and data sources for global burden of disease estimates 2000–2019. 2020. Available from: https://www.who.int/docs/default-source/gho-documents/global-health-estimates/ghe2019\_daly-methods.pdf?sfvrsn=31b25009\_7.
- Valent F, Little D, Bertollini R, Nemer LE, Barbone F, Tamburlini G. Burden of disease attributable to selected environmental factors and injury among children and adolescents in Europe. Lancet Lond Engl. 2004;363(9426):2032–9.
- Kassomenos PA, Dimitriou K, Paschalidou AK. Human health damage caused by particulate matter PM10 and ozone in urban environments: the case of Athens Greece. Environ Monit Assess. 2013;185(8):6933–42.
- 18. Papadimitriou N, Tsilidis KK, Orfanos P, Benetou V, Ntzani EE, Soerjomataram I, et al. Burden of hip fracture using disability-adjusted life-years: a pooled analysis of prospective cohorts in the CHANCES consortium. Lancet Public Health. 2017;2(5):e239–46.
- 19. Tsilidis KK, Papadimitriou N, Capothanassi D, Bamia C, Benetou V, Jenab M, et al. Burden of cancer in a large consortium of prospective cohorts in Europe. J Natl Cancer Inst. 2016;108(10):djw127.
- Lelieveld J, Klingmüller K, Pozzer A, Pöschl U, Fnais M, Daiber A, et al. Cardiovascular disease burden from ambient air pollution in Europe reassessed using novel hazard ratio functions. Eur Heart J. 2019;40(20):1590–6.
- AB Knol, BAM Staatsen. Trends in the environmental burden of disease in the Netherlands 1980 – 2020]. Report No.: 500029001/2005. Available from: https://www.rivm.nl/bibliotheek/rapporten/500029001.pdf.
- Agardh EE, Sidorchuk A, Hallqvist J, Ljung R, Peterson S, Moradi T, et al. Burden of type 2 diabetes attributed to lower educational levels in Sweden. Popul Health Metr. 2011;9:60.

- Holnicki P, Tainio M, Kałuszko A, Nahorski Z. Burden of mortality and disease attributable to multiple air pollutants in Warsaw, Poland. Int J Environ Res Public Health. 2017;14(11):E1359.
- 24. Paunovic K, Belojević G. Burden of myocardial infarction attributable to road-traffic noise: a pilot study in Belgrade. Noise Health. 2014;16(73):374–9.
- Rehm J, Taylor B, Roerecke M, Patra J. Alcohol consumption and alcohol-attributable burden of disease in Switzerland, 2002. Int J Public Health. 2007;52(6):383–92.
- Rothman KJ, Greenland S. Causation and causal inference in epidemiology. Am J Public Health. 2005;95(Suppl 1):S144-150.
- Tod E, McCartney G, Fischbacher C, Stockton D, Lewsey J, Grant I, et al. What causes the burden of stroke in Scotland? A comparative risk assessment approach linking the Scottish Health Survey to administrative health data. PLoS ONE. 2019;14(7): e0216350.
- 28. De Oliveira MJ, Boué G, Guillou S, Pierre F, Membré JM. Estimation of the burden of disease attributable to red meat consumption in France: Influence on colorectal cancer and cardiovascular diseases. Food Chem Toxicol Int J Publ Br Ind Biol Res Assoc. 2019;130:174–86.
- Jakobsen LS, Granby K, Knudsen VK, Nauta M, Pires SM, Poulsen M.
   Burden of disease of dietary exposure to acrylamide in Denmark. Food Chem Toxicol Int J Publ Br Ind Biol Res Assoc. 2016;90:151–9.
- 30. Orru H, Teinemaa E, Lai T, Tamm T, Kaasik M, Kimmel V, et al. Health impact assessment of particulate pollution in Tallinn using fine spatial resolution and modeling techniques. Environ Health Glob Access Sci Source. 2009:8:7.
- 31. Dzhambov A, Dimitrova D. Road traffic noise and annoyance: exposure-response relationship and burden of disease calculations in Bulgaria. Scr Sci Medica. 2015;47(2):22.
- May AM, Struijk EA, Fransen HP, Onland-Moret NC, de Wit GA, Boer JMA, et al. The impact of a healthy lifestyle on Disability-Adjusted Life Years: a prospective cohort study. BMC Med. 2015;13:39.
- 33. Meijerink H, White RA, Løvlie A, de Blasio BF, Dalgard O, Amundsen EJ, et al. Modelling the burden of hepatitis C infection among people who inject drugs in Norway, 1973–2030. BMC Infect Dis. 17(1):541.
- 34. Muliyala KP, Varghese M. The complex relationship between depression and dementia. Ann Indian Acad Neurol. 2010;13(Suppl 2):569-73.
- Plass D, Hilderink H, Lehtomäki H, Øverland S, Eikemo TA, Lai T, et al. Estimating risk factor attributable burden – challenges and potential solutions when using the comparative risk assessment methodology. Arch Public Health. 2022;80(1):148.

# **Publisher's Note**

Springer Nature remains neutral with regard to jurisdictional claims in published maps and institutional affiliations.

# Ready to submit your research? Choose BMC and benefit from:

- fast, convenient online submission
- $\bullet\,$  thorough peer review by experienced researchers in your field
- rapid publication on acceptance
- support for research data, including large and complex data types
- gold Open Access which fosters wider collaboration and increased citations
- maximum visibility for your research: over 100M website views per year

### At BMC, research is always in progress.

Learn more biomedcentral.com/submissions

